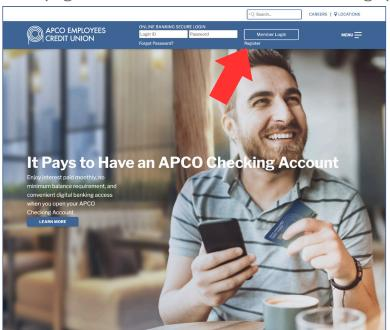
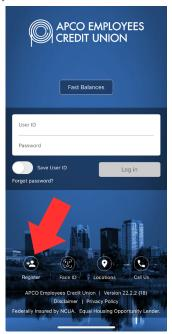


When you enroll in our digital banking platform, you'll have access to both online banking and our mobile banking app.

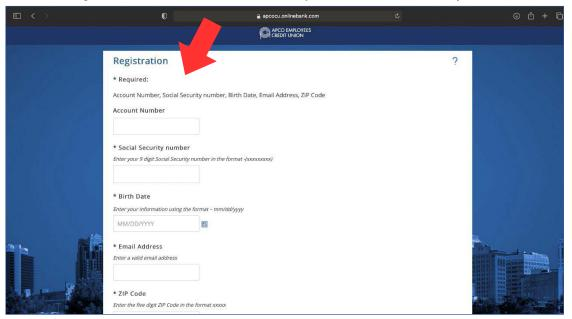
To register for our digital banking platform, click "Register" at the top of our homepage or at the bottom of our mobile banking app.





Follow the prompts for enrollment.

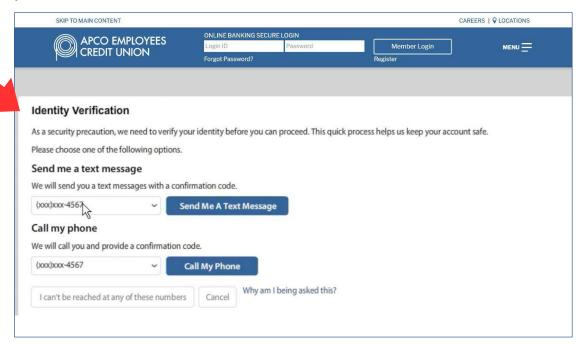
Note: Use your Share Account Number (or Member Number) in the Account Number field.



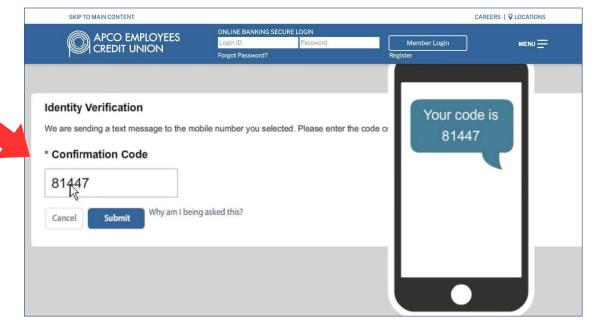


Verify your account by answering identification questions.

You will be prompted to complete the confirmation code process via text or phone call to the number we have on file for the account.

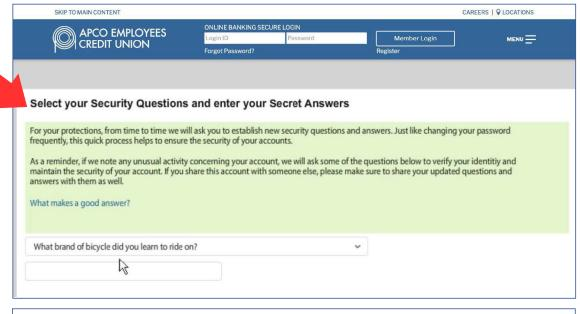


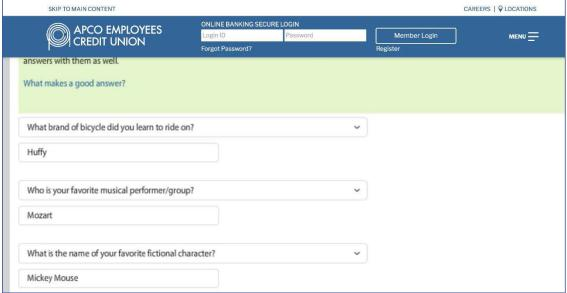
Once the confirmation code is received, enter this into the system.



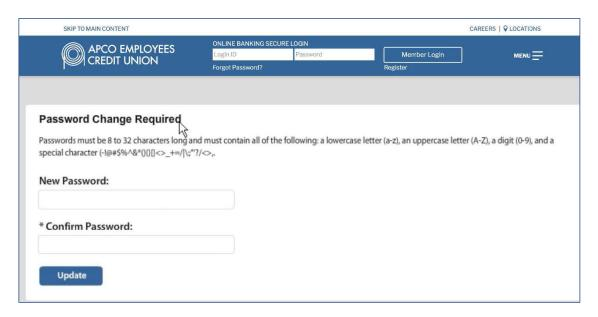


You will then be prompted to set up a new password and security questions. You can use the drop down menu to select each security question. Each answer must be at least 4 characters.









Once set-up you will be logged into Online Banking and will need to accept the disclosures for digital banking.

You can utilize the same credentials to access your accounts through our Online Banking or Mobile Banking App, available in your preferred app store.

If you have any questions, call 1-800-249-APCO or send a secure message through your online banking account or your mobile banking app.

